

Presentation of Q1 2019 Results

May 6th, 2019

Disclaimer



This presentation has been prepared solely for use at this presentation of our results as of and for the quarter ended March 31, 2019. By attending the conference call meeting where this presentation is made, or by reading the presentation slides, you agree to be bound by the following limitations.

This presentation is not an offer for sale of securities in the United States or in any other jurisdiction. This presentation has been prepared for information and background purposes only. It is confidential and does not constitute or form part of, and should not be construed as, an offer or invitation to subscribe for, underwrite or otherwise acquire, any securities of Gestamp Automoción, S.A. (the "Company") or any member of its group nor should it or any part of it form the basis of, or be relied on in connection with, any contract to purchase or subscribe for any securities of the Company or any member of its group or with any other contract or commitment whatsoever. Neither this presentation nor any part of it may be reproduced (electronically or otherwise) or redistributed, passed on, or the contents otherwise divulged, directly or indirectly, to any other person or published in whole or in part for any purpose without the prior written consent of the Company.

This presentation does not purport to be all-inclusive or to contain all of the information that any person may require to make a full analysis of the matters referred to herein. Each recipient of this presentation must make its own independent investigation and analysis of the Company.

This presentation may contain certain forward-looking statements and judgements that reflect the management's intentions, beliefs or current expectations. These forward-looking statements include, but are not limited to, all statements other than statements of historical facts, including, without, limitation, those regarding the Company's future financial position and results of operations, strategy, plans, objectives, goals and targets and future developments in the markets where the Company participates or is seeking to participate. The Company's ability to achieve its projected results is dependent on many factors which are outside management's control. Actual results may differ materially from (and be more negative than) those projected or implied in the forward-looking statements. Such forward-looking information involves risks and uncertainties that could significantly affect expected results and is based on certain key assumptions. Due to such uncertainties and risks, readers are cautioned not to place undue reliance on such forward-looking statements as a prediction of actual results. All forward-looking statements included herein are based on information available to the Company as of the date hereof. The Company undertakes no obligation to update publicly or revise any forward-looking statement, whether as a result of new information, future events or otherwise, except as may be required by applicable law. All subsequent written and oral forward-looking statements attributable to the Company or persons acting on its behalf are expressly qualified in their entirety by these cautionary statements. Growth at constant exchange rates is a numerical translation of our figures from local currencies to euros, and not a description of the situation if the currencies had not moved. Capex split in categories is a management judgement, and should not be considered as a substitute for additions of tangible and intangible assets, nor depreciation and amortization.

In this presentation, we may rely on and refer to information regarding our business and the market in which we operate and compete. We have obtained this information from various third party sources, including providers of industry data, discussions with our customers and our own internal estimates. We cannot assure you that any of this information is accurate or correctly reflects our position in the industry, and none of our internal surveys or information has been verified by any independent sources.

No representation or warranty, express or implied, is made as to the fairness, accuracy or completeness of the information contained herein. None of the Company, its advisers, connected persons or any other person accepts any liability for any loss howsoever arising, directly or indirectly, from this presentation or its contents. This shall not, however, restrict or exclude or limit any duty or liability to a person under any applicable laws or regulations of any jurisdiction which may not lawfully be disclaimed (including in relation to fraudulent misrepresentation).



Key Highlights for Q1 2019

Financial Overview

Closing Remarks

- Revenues during Q1 2019 have performed well with an increase of 5.4% (6.8% at constant FX) driven by the positive impact from new projects that have started operations, resulting in an outperformance of the auto production market which has remained challenging
- In terms of profitability, **EBITDA grew by 7.5%** (or 9.1% at constant FX) resulting in an **11.5% margin** including the new accounting treatment for operating leases (IFRS 16)
- Ongoing auto market uncertainties have led to production volume declines vs. Q1 2018 in all of Gestamp's geographies, especially in Western Europe (Germany and UK) and China
- Gestamp has recently strengthened its presence with local Chinese OEMs with the signing of two MOUs with BHAP and Wuling, respectively as well as displaying its lightweight capabilities in EV at Auto Shanghai 2019
- Gestamp has also continued to increase its footprint with the inauguration of a new plant in San Luis Potosi (Mexico) and currently has 3 additional plants under construction to be opened during 2019

Gestamp's Financial Performance in Q1 2019



(In €m)	Q1 2018	Q1 2019
Total Revenue	2,058	2,170
EBITDA	231	249
EBITDA margin (%)	11.2%	11.5%
EBIT	129	110
EBIT margin (%)	6.3%	5.1%
Net Income	63	41
Net debt	2,100	2,379
Operating Leases (IFRS 16)	Not applicable	408
Q1 2019 Revenue increased by 6.8% at constant FX and EBITDA increased by 9.1% at constant FX		

Note: IFRS 16 operating lease adjustment included as of $1^{\rm st}$ January 2019

Global Auto Market Update



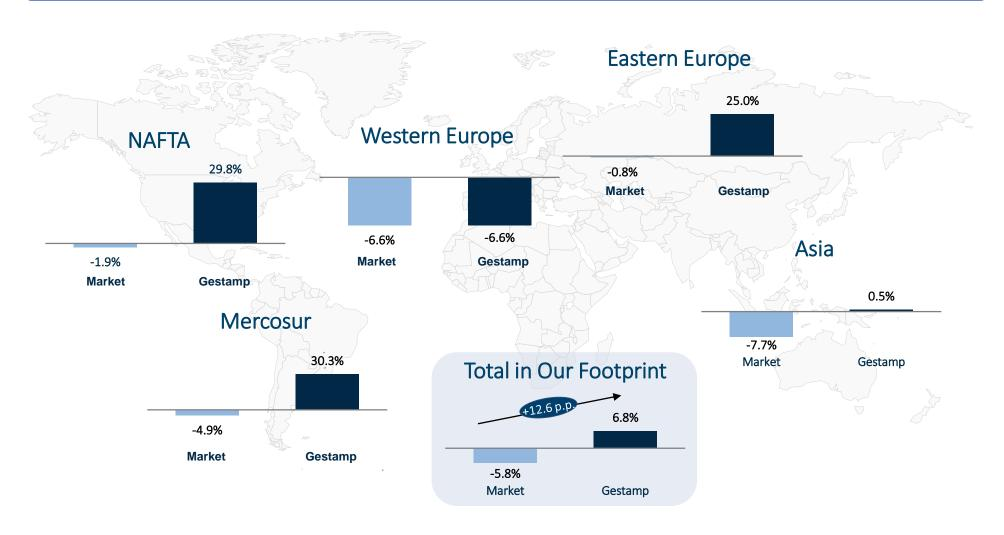
- The automotive market environment has **remained challenging** and the first quarter of the year experienced a 5.8%⁽¹⁾ decline in global light vehicle production volumes
- All regions in which Gestamp is present saw volume decreases during Q1 with Western Europe (-6.6%)⁽¹⁾ and China (-13.5%)⁽¹⁾ experiencing the strongest declines, followed by NAFTA (-1.9%)⁽¹⁾ and Mercosur (-4.9%)⁽¹⁾ whilst volumes in Eastern Europe showed only a moderate decrease (-0.8%)⁽¹⁾ vs. Q1 2018
- Market uncertainties seen in H2 2018 have continued to impact the first quarter of 2019
 - Powertrain uncertainties
- Brexit outcome scenarios

Ongoing trade tensions

- Weaker global economy
- OEMs are looking for new developments and solutions in order to accomplish EU CO₂ regulation targets, leading to an increase of outsourcing to global suppliers which strengthens Gestamp's position in capturing new business
 - Strengthening electrification strategies with an increased number of new EV models being announced
 - Looking for lightweight solutions to develop lighter ICE⁽²⁾ vehicles as well as increase autonomy of EVs
- Global auto production forecasts for 2019/20E have turned more cautious with volumes expected to evolve by $-0.6\%^{(1)}$ in 2019E and $+1.5\%^{(1)}$ in 2020E (lower production volumes in absolute terms vs. previous forecast)



Gestamp Revenue Growth at Constant FX vs. Market Production Growth in Gestamp's Footprint



Note: Gestamp's growth at constant FX used for comparability with production volumes. Market production volume growth is based on countries in Gestamp's production footprint (IHS data for Q1 2019 as of April 2019)

Update on Gestamp's Recent Developments







A Twofold Approach to the EV Market











- Signed two MoUs with local Chinese players (April 19)
 - MoU with BHAP to foster growth in China and enhance growing EV opportunities
 - MoU with Wuling⁽¹⁾ to cooperate within the Guangxi Zhuang region
- Auto Shanghai 2019
 - Lightweight capabilities focused on EVs displayed



- Enhanced lightweight and safety requirements
 - New generation of HS solutions in place in order to reduce weight
- New products for EVs: Battery Box additional opportunity for Gestamp
 - High added value: aluminum & joining technologies
 - Increased number of enquiries and several programs awarded







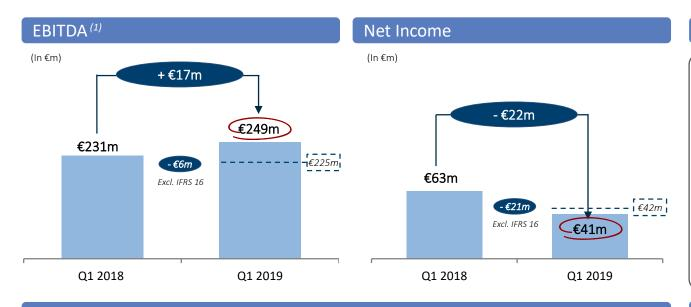


- Inauguration of a new plant in San Luis Potosi, Mexico (March 19)
 - Hot stamping capabilities and Gestamp's first hydroforming press in Mexico
- 3 additional plants under construction to be opened in 2019
 - Gestamp Chelsea
 - Gestamp Nitra
 - Gestamp Tuyauto Morocco

(1) Liuzhou Wuling Automobile Industry Co., Ltd. (WLAI)

Financial Performance

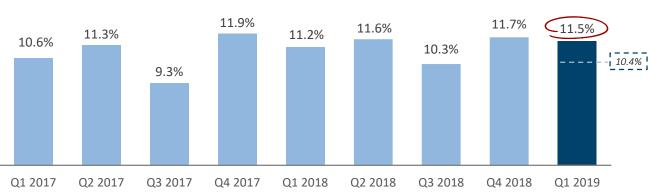




Considerations

- EBITDA of €249m, a 7.5% increase or 9.1% at constant FX, including the impact from IFRS 16
- Net Income reached €41m, impacted by
 - Increase in D&A
 - Increase in minorities

EBITDA Margin Evolution



Note: IFRS 16 operating lease adjustment included as of 1 $^{\rm st}$ January 2019 (1) EBITDA increase of 9.1% at constant FX in Q1 2019

Excluding IFRS 16

Considerations

- EBITDA margin reached 11.5% including IFRS 16 impact
 - Negative impact from Western Europe, Asia and Mercosur
 - Improvement in NAFTA and Eastern Europe but still impacted by project ramp-ups

Divergence in Growth, Investments and Ramp-ups in Q1 2019



- Different business mix vs. Q1 2018 which has a temporary negative impact on EBITDA and EBIT profitability (excl. IFRS 16)
- Growth and profitability driven by underlying market dynamics as well as ramp-up of recently deployed growth capex

Impact from Underlying Market Dynamics Reduction of strong margin Western Europe business in China Strong market Revenue **EBITDA** volume declines **Evolution** margin % More difficult to Pre-existing China - W. Europe: -6.6% adjust for short term perimeter - China: - 13.5% fluctuations in W. Europe Impact from Ramp-up of Operations Ramp-up cost structure negatively **NAFTA** impacting margin Revenue **EBITDA** in NAFTA **Evolution** margin % Strong Revenue JV with lower margin Beijing – BHAP JV contribution but still in assembly operations ramp-up phase in China

Revenue growth of 6.8% at constant FX but temporary decrease in EBITDA and EBIT margins

Note: Market production volume growth is based on countries in Gestamp's production footprint (IHS data for Q1 2019 as of April 2019)



Key Highlights for Q1 2019

Financial Overview

Closing Remarks

Revenue and EBITDA Summary Overview







- Revenue increase of 5.4% or 6.8% at constant FX, reaching €2,170m
 - Solid growth in NAFTA, Eastern Europe and Mercosur
 - Continued FX headwinds mainly in Turkey and Argentina
 - Negative market performance in Asia partially offset by contribution from JV with BHAP
 - Decrease in Western Europe linked to volume declines in Germany and the UK



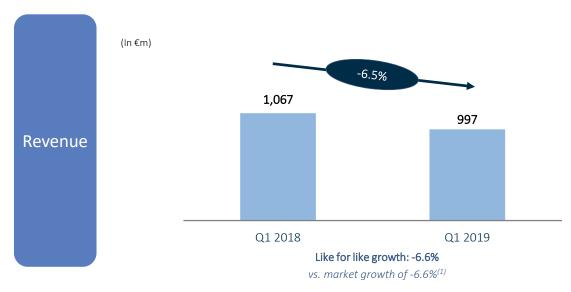
Considerations

- EBITDA increase of 7.5% with margin moving up to 11.5%
 - Positive impact from IFRS 16
 - Profitability negatively impacted by weaker volumes in Western Europe, Asia and Argentina
 - Positive margin evolution in Eastern Europe and NAFTA linked to ramp-up of projects

Note: IFRS 16 operating lease adjustment included as of 1st January 2019; Like for like growth – at constant FX and excluding IFRS 16 impact

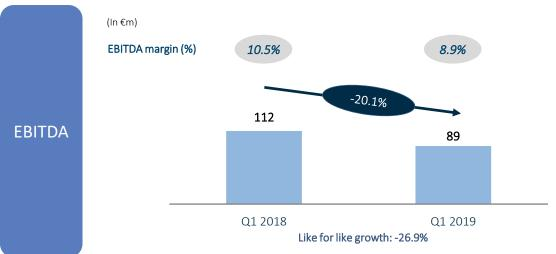
Western Europe Financial Overview





Considerations

- Revenue decrease of 6.5%, reaching €997m
 - Lower production levels especially in Germany, and lower volumes in the UK mainly due to
 Brexit uncertainty
 - Slower ramp-up of some projects and customer stoppages leading to lower volumes



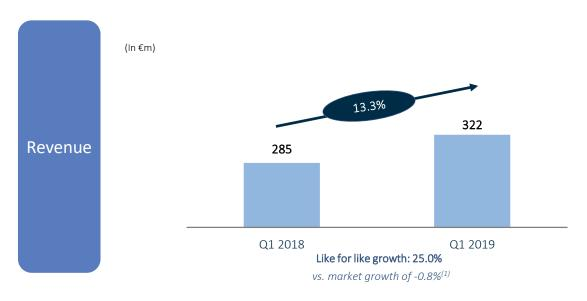
Considerations

- EBITDA decrease of 20.1%, reaching €89m
 - EBITDA impacted by previously mentioned lower volumes
 - Profitability expected to improve in coming quarters
 - Positive impact from IFRS 16

Note: IFRS 16 operating lease adjustment included as of 1st January 2019; Like for like growth – at constant FX and excluding IFRS 16 impact (1) Market production volume growth is based on countries in Gestamp's production footprint (IHS data for Q1 2019 as of April 2019)

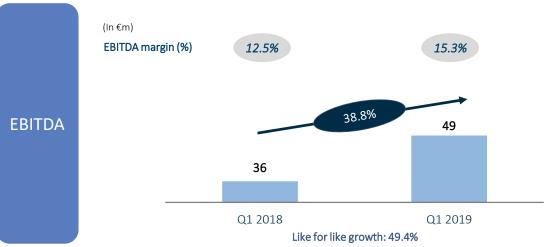
Eastern Europe Financial Overview





Considerations

- Revenue growth of 13.3% or 25.0% at constant FX reaching €322m
 - Strong performance in almost all countries in the region, partially offset by FX headwinds (mainly in Turkey)
 - Solid growth coming from ramp-ups of projects

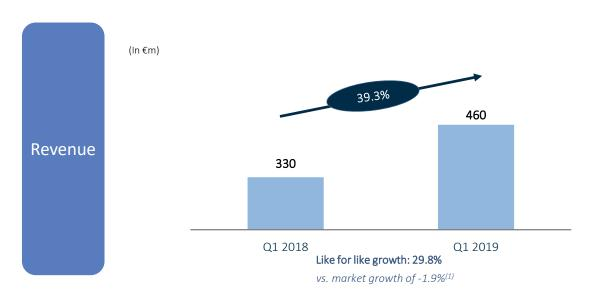


Considerations

- EBITDA of €49m resulting in 38.8% growth
 - EBITDA margin expansion driven by overall volumes growth and lower ramp-up
 - FX headwinds
 - Positive impact from IFRS 16

Note: IFRS 16 operating lease adjustment included as of 1st January 2019; Like for like growth – at constant FX and excluding IFRS 16 impact (1) Market production volume growth is based on countries in Gestamp's production footprint (IHS data for Q1 2019 as of April 2019)





Considerations

- Revenue growth of 39.3%, reaching €460m
 - Growth in both the US and Mexico as a result of project ramp-ups
 - Strong above-market growth in both countries as evolution is linked to new projects



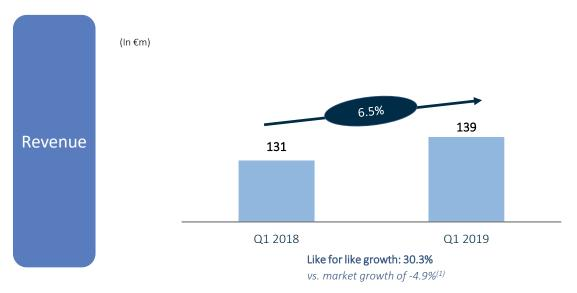
Considerations

- EBITDA increase of 90.6%, reaching €59m
 - Strong impact from IFRS 16 growth excluding IFRS 16 of 45.5% to €45m and margin of 9.8%
 - Profitability still impacted by launch costs and having full cost structure in place without having run-rate volumes
 - Improvement of profitability vs. Q4 2018 from 7.7% to 9.8% (excl. IFRS 16)
 - Margin expansion expected

Note: IFRS 16 operating lease adjustment included as of 1st January 2019; Like for like growth – at constant FX and excluding IFRS 16 impact (1) Market production volume growth is based on countries in Gestamp's production footprint (IHS data for Q1 2019 as of April 2019)

Mercosur Financial Overview





Considerations

- Revenue growth of 6.5%, reaching €139m
 - Strong growth in Brazil partially offset by volume reduction in Argentina
 - High FX impact

Note: Argentina hyperinflation IFRS adjustment of -€0.4m for Q1 2019



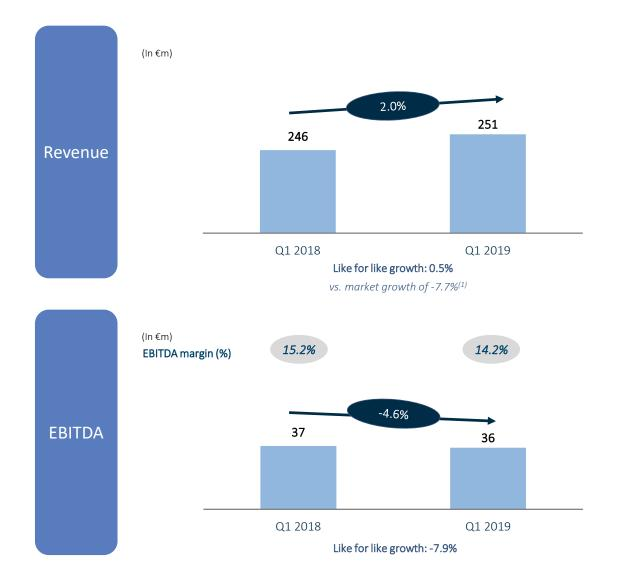
Considerations

- EBITDA decrease of -1.2%, reaching €16m
 - Margin decrease in Argentina due to volume declines and restructuring cost
 - Strong FX headwinds
 - Minimal impact from IFRS 16

Note: Argentina hyperinflation IFRS adjustment of -€0.04m for Q1 2019

Note: IFRS 16 operating lease adjustment included as of 1st January 2019; Like for like growth – at constant FX and excluding IFRS 16 impact (1) Market production volume growth is based on countries in Gestamp's production footprint (IHS data for Q1 2019 as of April 2019)





Considerations

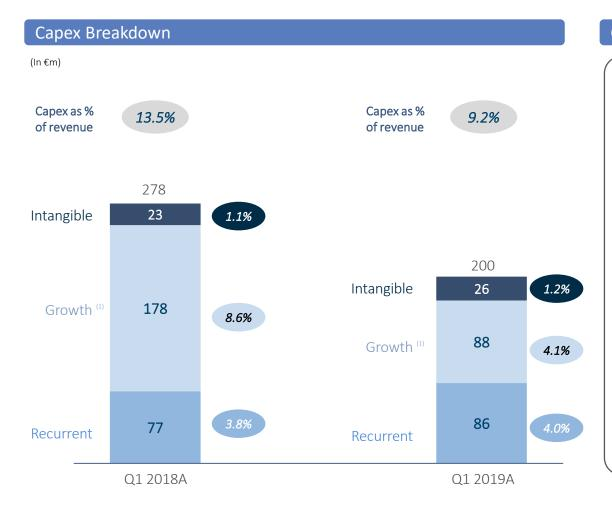
- Revenue growth of 2.0%, reaching €251m
 - Weaker market dynamics especially in China with double digit declines as well as volume declines in India
 - Chinese market expected to recover during the upcoming quarters
 - JV with BHAP already starting to contribute, leading to market outperformance

Considerations

- EBITDA decrease of 4.6%, reaching €36m
 - Slight decrease in margin mainly linked to decline in volumes outside of the JV with BHAP
 - JV with BHAP: assembly operations implying lower capital employed and also margin
 - Good overall margin despite difficult market dynamics
 - Slight positive impact from IFRS 16

Note: IFRS 16 operating lease adjustment included as of 1st January 2019; Like for like growth – at constant FX and excluding IFRS 16 impact (1) Market production volume growth is based on countries in Gestamp's production footprint (IHS data for Q1 2019 as of April 2019)





Considerations

- Gestamp has continued to make investments
 to support high-quality projects expected to
 drive profitable future growth
- Capex in line with guidance provided for
 FY 2019 as a percentage of revenue
- Growth capex moderated, while recurrent capex in line with last year's trend
- Capex including IFRS 16 amounted to €218m

(1) Growth capex defined as capital expenditure on greenfield property, plant & equipment, major plant expansions and new customer products/technologies

Net Financial Debt Position





Considerations

- Leverage increase of 0.2x is in line with historical Q1 seasonality
- Net debt increase of €145m during Q1
 - €38m impact from interim dividend paid during the quarter
 - Seasonal investment in working capital of €124m
- Net debt including IFRS 16 stood at €2,787m



Considerations

- Cash and LT undrawn committed credit lines comfortably exceed maturities till march 2020
- Borrowed money maturities in the next 12 months amount to €203m (of which €105m in Q1 2020)
- Leases under IFRS 16 add €72m payments considered as debt principal



Key Highlights for Q1 2019

Financial Overview

Closing Remarks

Closing Remarks



- Good revenue growth driven by ramp-up of new projects outperforming the auto production market, which has remained challenging
- Group profitability expected to grow in H2 due to better expected volumes and increasing maturity of the new projects
- OEMs are looking for new developments and solutions in order to address new EV requirements as well as to reduce weight to help accomplish CO2 emissions regulation targets
 - New products for EVs: Battery Box represent an additional opportunity for Gestamp with increased number of enquiries and several programs awarded
 - Lightweight solutions: Development of lighter vehicles to (i) reduce CO2 emissions in ICE cars and
 (ii) increase autonomy for EVs
- Gestamp has continued to make additional investments and increase its footprint, with the inauguration of a new plant in Mexico as well as 3 under construction, to support its business in the coming years
- Gestamp has recently strengthened its presence with local Chinese OEMs with the signing of two MOUs with BHAP and Wuling respectively, as well as displayed its lightweight capabilities in EV at the Auto Shanghai 2019



Working for a Safer and Lighter Car

www.gestamp.com

Investor relations

Phone: +34 91 275 28 72

Email: investorrelations@gestamp.com

Web: www.gestamp.com