

FY 2018 Results Presentation

February 28th, 2019

Disclaimer



This presentation has been prepared solely for use at this presentation of our results as of and for the quarter ended December 31, 2018. By attending the conference call meeting where this presentation is made, or by reading the presentation slides, you agree to be bound by the following limitations.

This presentation is not an offer for sale of securities in the United States or in any other jurisdiction. This presentation has been prepared for information and background purposes only. It is confidential and does not constitute or form part of, and should not be construed as, an offer or invitation to subscribe for, underwrite or otherwise acquire, any securities of Gestamp Automoción, S.A. (the "Company") or any member of its group nor should it or any part of it form the basis of, or be relied on in connection with, any contract to purchase or subscribe for any securities of the Company or any member of its group or with any other contract or commitment whatsoever. Neither this presentation nor any part of it may be reproduced (electronically or otherwise) or redistributed, passed on, or the contents otherwise divulged, directly or indirectly, to any other person or published in whole or in part for any purpose without the prior written consent of the Company.

This presentation does not purport to be all-inclusive or to contain all of the information that any person may require to make a full analysis of the matters referred to herein. Each recipient of this presentation must make its own independent investigation and analysis of the Company.

This presentation may contain certain forward-looking statements and judgements that reflect the management's intentions, beliefs or current expectations. These forward-looking statements include, but are not limited to, all statements other than statements of historical facts, including, without, limitation, those regarding the Company's future financial position and results of operations, strategy, plans, objectives, goals and targets and future developments in the markets where the Company participates or is seeking to participate. The Company's ability to achieve its projected results is dependent on many factors which are outside management's control. Actual results may differ materially from (and be more negative than) those projected or implied in the forward-looking statements. Such forward-looking information involves risks and uncertainties that could significantly affect expected results and is based on certain key assumptions. Due to such uncertainties and risks, readers are cautioned not to place undue reliance on such forward-looking statements as a prediction of actual results. All forward-looking statements included herein are based on information available to the Company as of the date hereof. The Company undertakes no obligation to update publicly or revise any forward-looking statement, whether as a result of new information, future events or otherwise, except as may be required by applicable law. All subsequent written and oral forward-looking statements attributable to the Company or persons acting on its behalf are expressly qualified in their entirety by these cautionary statements. Growth at constant exchange rates is a numerical translation of our figures from local currencies to euros, and not a description of the situation if the currencies had not moved. Capex split in categories is a management judgement, and should not be considered as a substitute for additions of tangible and intangible assets, nor depreciation and amortization.

In this presentation, we may rely on and refer to information regarding our business and the market in which we operate and compete. We have obtained this information from various third party sources, including providers of industry data, discussions with our customers and our own internal estimates. We cannot assure you that any of this information is accurate or correctly reflects our position in the industry, and none of our internal surveys or information has been verified by any independent sources.

No representation or warranty, express or implied, is made as to the fairness, accuracy or completeness of the information contained herein. None of the Company, its advisers, connected persons or any other person accepts any liability for any loss howsoever arising, directly or indirectly, from this presentation or its contents. This shall not, however, restrict or exclude or limit any duty or liability to a person under any applicable laws or regulations of any jurisdiction which may not lawfully be disclaimed (including in relation to fraudulent misrepresentation).



Key Highlights for FY 2018 and Q4 2018

Financial Overview

Closing Remarks

Key Highlights for FY 2018 and Q4 2018



- Gestamp has achieved its 2018 full year targets for Revenue and EBITDA despite having experienced a more challenging than expected H2 as a result of the underlying market conditions
 - Revenues increased by 4.2% (10.2% at constant FX)
 - In terms of profitability, EBITDA grew by 7.9% (15.8% at constant FX), driving EBITDA margin to 11.2% (vs. 10.9% in 2017)
 - Net Income grew by 7.5% (despite the negative IFRS 9 impact and Argentina inflation adjustment)
- Ongoing auto market uncertainties (China slowdown, diesel crisis and WLTP⁽¹⁾ as well as trade tensions) have led to increased volatility levels during Q4 2018
- Gestamp experienced solid growth during Q4 mainly as a result of the ramp-up of new projects, especially in NAFTA, Mercosur and Europe, partially offset by FX headwinds
 - In Q4 2018 Revenues increased by 8.9% (13.8% at constant FX) and EBITDA grew at 6.4% (13.2% at constant FX)
- Increased number of opportunities for Gestamp, translating into higher capex and leverage, as OEMs have continued to outsource driven by higher demand in lightweighting due to more stringent CO2 emission targets and Electric Vehicle acceleration
- During 2018 Gestamp has opened 6 new facilities and has currently 4 plants under construction in USA, Mexico, Slovakia and Morocco (with associated high launch costs in the short-term), which are expected to drive robust future growth

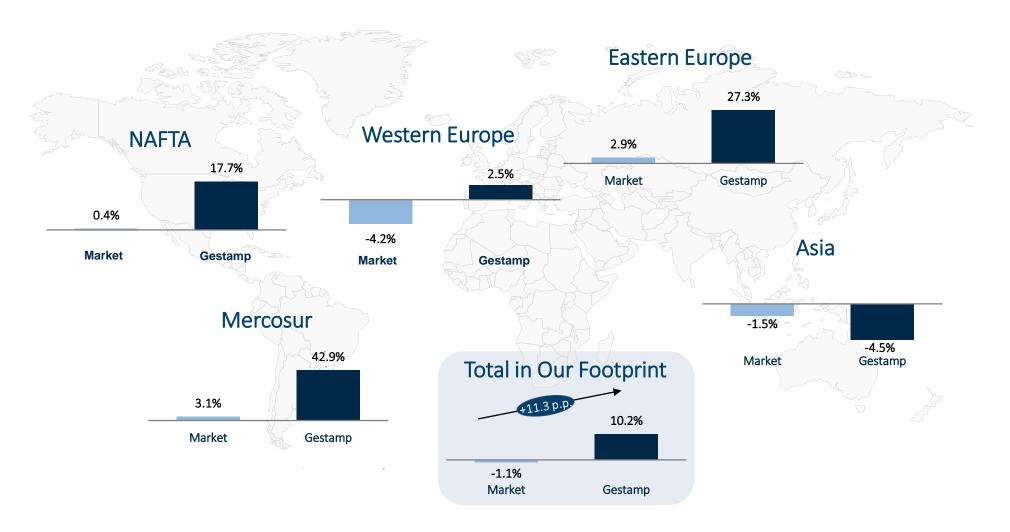
Global Auto Market Update



- The automotive sector experienced a solid first half of the year with 2.2%⁽¹⁾ growth in global light vehicle production but a challenging second half with a 4.3%⁽¹⁾ drop in volumes (-2.9% in Q3 and -5.6% in Q4)⁽¹⁾
- The 5.6% volume decline during Q4 was mainly driven by the decline in Asia (-7.9%)⁽¹⁾ and Western Europe (-9.8%)⁽¹⁾, and as a result of ongoing market uncertainties
 - China experienced its first production volume decrease in twenty years
 - The diesel crisis and implementation of new emission tests in Europe WLTP⁽²⁾
 - Ongoing trade tensions
- In 2018 global light vehicle production decreased by 1.1% with growth coming from Mercosur (+3.1%)⁽¹⁾, Eastern Europe (+2.9%)⁽¹⁾ and NAFTA (+0.4%)⁽¹⁾
- OEMs have accelerated their Electrification strategy with the announcement of new vehicles as well as an incremental pipeline of electric vehicle models, hence increasing outsourcing opportunities
- Global auto production forecasts for 2019/20E have turned more cautious but they are still expected to grow at a stable 0.6%⁽¹⁾ in 2019E and 1.6%⁽¹⁾ in 2020E (lower production volumes in absolute terms vs. Oct 2018 forecast)



Gestamp Revenue Growth at Constant FX vs. Market Production Growth in Gestamp's Footprint



Note: Gestamp's growth at constant FX used for comparability with production volumes. Market production volume growth is based on countries in Gestamp's production footprint (IHS data for 2018 as of February 2019).



(In €m)	Q4 2017	Q4 2018
Total Revenue	2,197	2,392
EBITDA	262	279
EBITDA margin (%)	11.9%	11.7%
EBIT	164	161
EBIT margin (%)	7.4%	6.7%
Net Income	87	94

Q4 2018 Revenue increased by 13.8% at constant FX⁽¹⁾ and EBITDA increased by 13.2% at constant FX⁽¹⁾



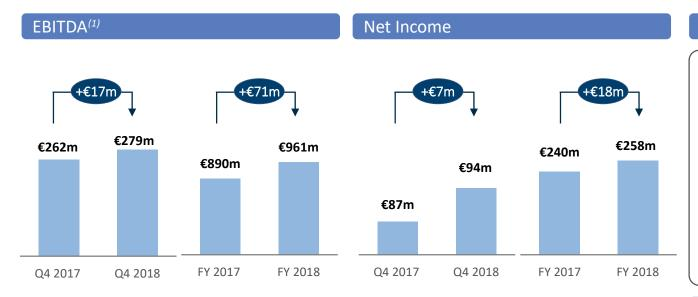
(In €m)	FY 2017	FY 2018
Total Revenue	8,202	8,548
EBITDA	890	961
EBITDA margin (%)	10.9%	11.2%
EBIT	485	527
EBIT margin (%)	5.9%	6.2%
Net Income	240	258
Net debt	1,898	2,233

FY 2018 Revenue increased by 10.2% at constant $FX^{(1)}$ and EBITDA increased by 15.8% at constant $FX^{(1)}$

⁽¹⁾ Revenue increase of 10.4% and EBITDA of 16.1% at constant FX and adjusted for hyperinflation in Argentina

Financial Performance





Considerations

- EBITDA of €961m for FY 2018 or 15.8% growth at constant FX in line with our targets
- Net Income growth of €18m in FY
 2018 but negatively impacted by
 - Increase in financial expenses due to IFRS 9 and Argentina inflation adjustment (total pretax impact of c. €30m)

EBITDA Margin Evolution



Considerations

- EBITDA margin reaching 11.2% in FY 2018
 - Margin expansion driven by ramp-up of new projects;
 - Still impacted by project launch costs, mainly in NAFTA

(1) EBITDA growth at constant FX of 15.8% in FY 2018 and 13.2% for Q4 2018

Status Update of our Operations in NAFTA



NAFTA Performance – September 2017

Information published on September 11th, 2017

Robust Investment Thesis

 The new projects will continue to improve the already existing operations in NAFTA as well as adding significant scale to the region

Gestamp's Largest Projects in NAFTA

NAFTA Transformation

+80% Revenue growth
2015-2019E⁽¹⁾

Increased Profitability Profile > 2x 2015A EBITDA by 2019E⁽¹⁾

 The year 2019E does not reflect the full ramp-up of many of Gestamp's largest projects in NAFTA

NAFTA Performance – Update

- Simultaneous launch of a large number of projects in NAFTA led to operational constraints that resulted in one-off costs incurred in H2 2017
- Operational issues have been fixed following the action plan defined in H2 2017 and performance is back on-track
- Projects already contributing to top line growth as a result of ramp-up of projects
- EBITDA temporarily impacted by simultaneous launch of projects volumes ramping-up but full cost structure in place
 - Normalization of launch costs in 2019, significantly reducing the impact vs. 2018
- Positive contribution will be seen in 2019 but some projects still in ramp-up, hence full profitable growth impact by 2020

We maintain our revenue growth target with margins expected to be above that of the Group



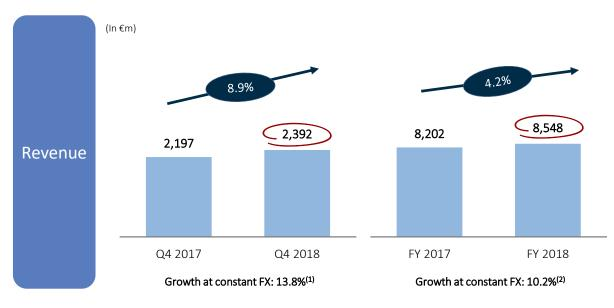
Key Highlights for FY 2018 and Q4 2018

Financial Overview

Closing Remarks

Revenue and EBITDA Summary Overview





Considerations

- Q4 Revenue increase of 8.9% or 13.8%⁽¹⁾ at constant FX, reaching €2,392m
 - Growth in Western Europe from higher tooling and NAFTA, partially offset by a decrease in Asia and Mercosur
 - FX headwinds especially in Mercosur and Eastern Europe
- FY Revenue increase of 4.2% or 10.2%⁽²⁾ at constant FX, reaching €8,548m, with lower tooling revenues than in 2017

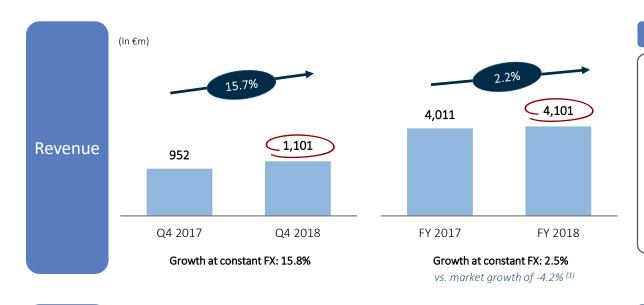


Considerations

- Q4 EBITDA growth of 6.4% or 13.2%⁽¹⁾ at constant FX, with margin reaching 11.7%
 - Slight margin decline due to higher launch costs especially in NAFTA, volume instability in Europe and Asia, and higher tooling revenues
- FY EBITDA growth of 7.9% or 15.8%⁽²⁾ at constant FX, moving margin up to 11.2%
 - EBITDA growth ahead of Revenue growth in line with our targets
- (1) Revenue Q4 2018 increase of 13.0% and EBITDA Q4 2018 of 12.4% at constant FX and adjusted for hyperinflation in Argentina
- 2) Revenue FY 2018 increase of 10.4% and EBITDA FY 2018 of 16.1% at constant FX and adjusted for hyperinflation in Argentina

Western Europe Financial Overview





Considerations

- Q4 Revenue increase of 15.7% reaching €1,101m
 - Very strong contribution from tooling revenues compared with Q4 2017
 - Revenue decrease when excluding tooling as still impacted by WLTP
- FY Revenue increase of 2.2% reaching €4,101m, mainly driven by solid growth in Iberia from new project launches



Considerations

- Q4 EBITDA increased by 5.2%, reaching €125m
 - Good performance considering high tooling revenues with lower margin and the previously mentioned lower program volumes during the fourth quarter
- FY EBITDA experienced an increase to €430m
 - Stable EBITDA margin despite very challenging H2 in terms of volumes and volatility

(1) Market production volume growth is based on countries in Gestamp's production footprint (IHS data for FY 2018 as of February 2019)

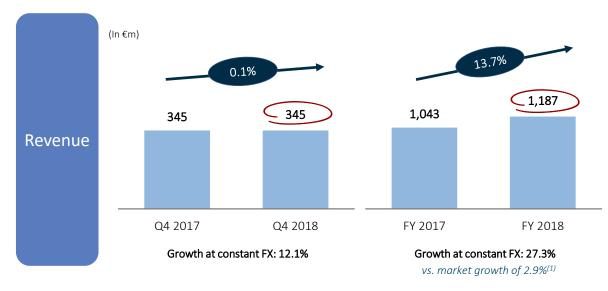
Growth at constant FX: 5.3%

© Gestamp 2019 13

Growth at constant FX: 1.4%

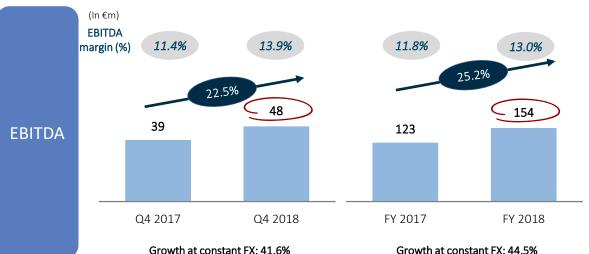
Eastern Europe Financial Overview





Considerations

- Q4 Revenue remained flat at €345m
 - Solid growth across almost all countries offset by
 - Strong FX headwinds mainly in Turkey; and
 - Lower tooling revenues in Poland & Romania
- FY Revenue growth of 13.7% reaching €1,187m driven by ramp-ups in: Poland, Turkey and Hungary

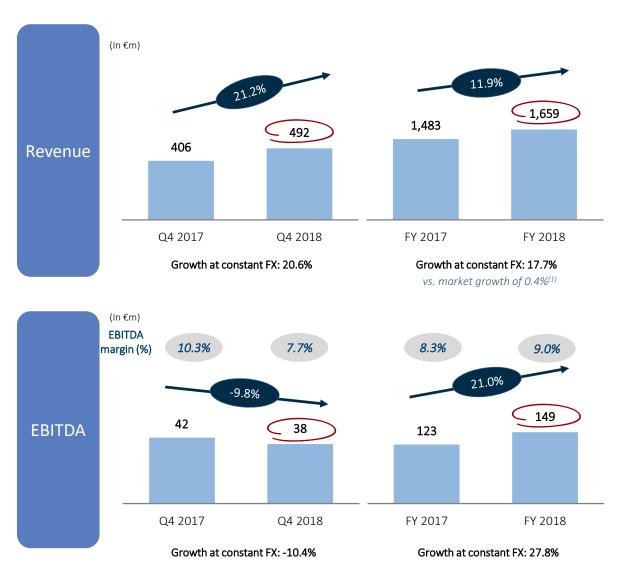


Considerations

- Q4 EBITDA of €48m resulting in 22.5% growth
 - EBITDA margin expansion driven by overall lower ramp-up costs as well as lower tooling revenues
- FY EBITDA growth of 25.2% reaching €154m
 - EBITDA margin of 13.0%, higher than FY 2017

(1) Market production volume growth is based on countries in Gestamp's production footprint (IHS data for FY 2018 as of February 2019)





Considerations

- Q4 Revenue growth of 21.2% reaching €492m
 - Growth in both the US and Mexico as a result of project ramp-ups
- FY Revenue growth of 11.9% reaching €1,659m
- Strong market outperformance as a result of ramp-up of new projects

Considerations

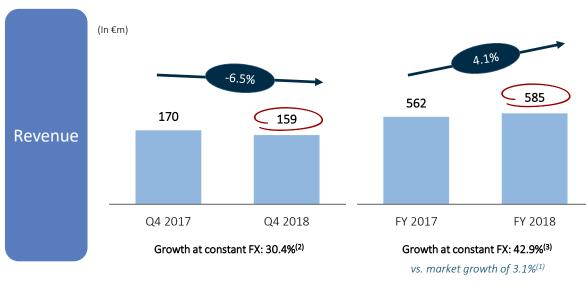
- Q4 EBITDA decrease of 9.8% reaching €38m
 - EBITDA margin temporarily low as highly impacted by the launch cost, mainly related to our two biggest projects in the US (BMW X5/6/7 and Mercedes GLE/GLS), both in their initial phase but with full cost structure in place
- FY EBITDA growth of 21.0% reaching €149m
 - New launches and project ramp-ups expected to continue to positively contribute to Revenue, EBITDA and margin growth

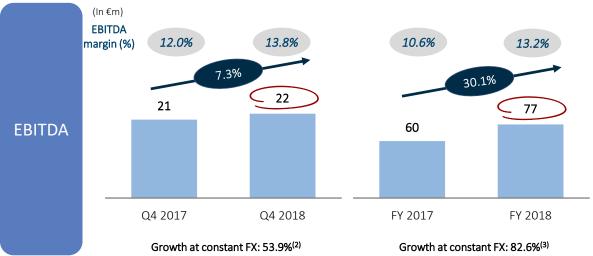
(1) Market production volume growth is based on countries in Gestamp's production footprint (IHS data for FY 2018 as of February 2019)

© Gestamp 2019 15

Mercosur Financial Overview







Considerations

- Q4 Revenue decreased by 6.5% reaching €159m,
 - Much lower tooling revenues than in Q4 2017, growth in Q4 when excluding tooling impact
 - High impact of currency devaluation and hyperinflation adjustment but strong Gestamp positioning
- FY Revenue of €585m or 4.1% growth due to project ramp-ups but offset by FX headwinds

Note: Argentina hyperinflation IFRS adjustment of €18.2m for Q4 2018 and €(16.5)m for 2018

Considerations

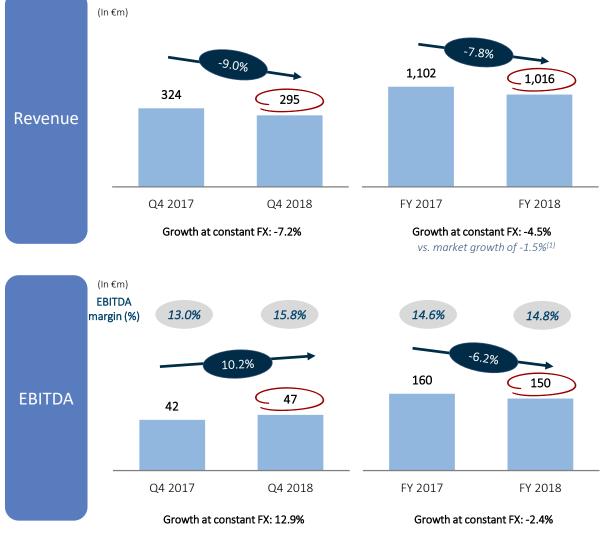
- Q4 EBITDA growth of 7.3% reaching €22m
- FY EBITDA growth of 30.1% reaching €77m
 - Significant margin expansion to levels above group average driven by volume recovery and efficiency gains

Note: Argentina hyperinflation IFRS adjustment of €2.2m for Q4 2018 and €(2.6)m for 2018

- (1) Market production volume growth is based on countries in Gestamp's production footprint (IHS data for FY 2018 as of February 2019)
- (2) Q4 18 Revenue and EBITDA increase of 19.7% and 43.4% respectively at constant FX and adj. for hyperinflation in Argentina
- (3) FY 18 Revenue and EBITDA increase of 45.8% and 86.9% respectively at constant FX and adj. for hyperinflation in Argentina

© Gestamp 2019 16





Considerations

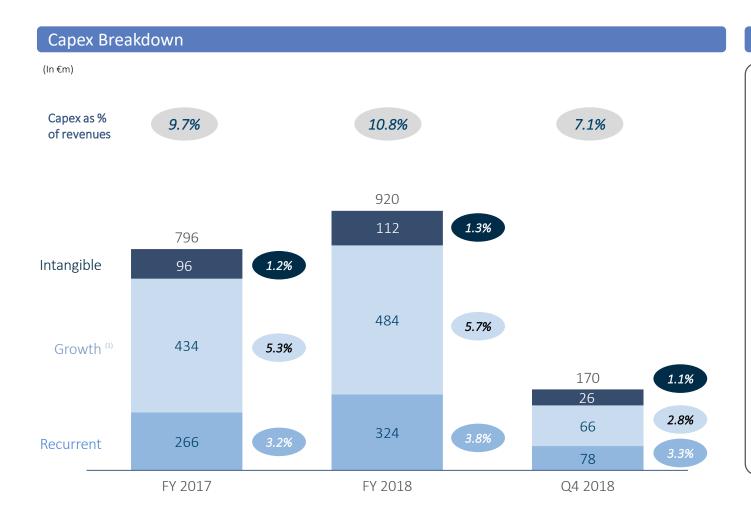
- Q4 Revenue decrease of 9.0% reaching €295m
 - Decrease mainly driven by weaker market dynamics especially in China related to certain OEMs, and in India
- FY Revenue fell 7.8% reaching €1,016m based on similar reasons as for the quarter
 - Lower volumes, less tooling and FX headwinds
- Very low contribution from BHAP JV in 2018 with full contribution expected in 2019

Considerations

- Q4 EBITDA increase of 10.2% reaching €47m
 - Impact from efficiency gains, ramp-up of projects and BHAP integration
- FY EBITDA decrease
 - With lower volumes and FX headwinds
 - But good margin evolution to 14.8% demonstrating very high flexibility to mitigate volume volatility effects

(1) Market production volume growth is based on countries in Gestamp's production footprint (IHS data for FY 2018 as of February 2019)





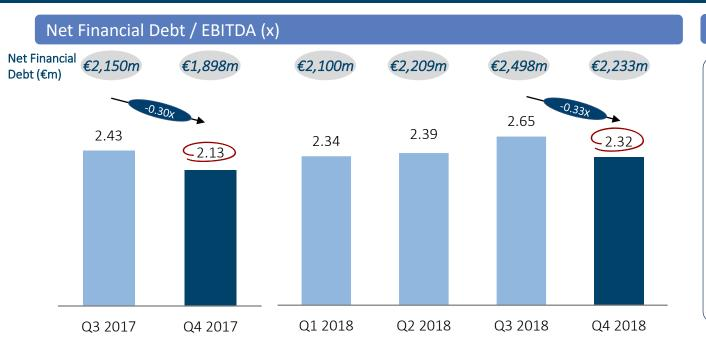
Considerations

- Moderation of total capex in Q4, with total capex 32% below the 9M quarterly average
- Capex for FY 2018 higher than expected mainly driven by higher growth capex which will translate into profitable growth in the future
- More than half of capex has been dedicated to growth projects, primarily in NAFTA, but also in other geographies

(1) Growth capex defined as capital expenditure on greenfield property, plant & equipment, major plant expansions and new customer products/technologies

Net Financial Debt Position

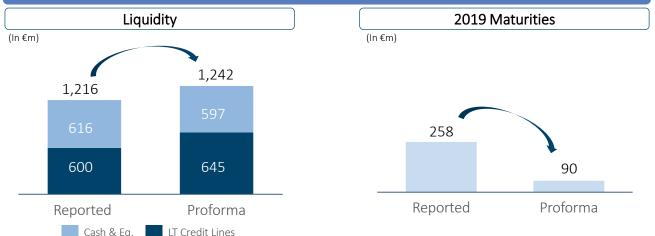




Considerations

- Leverage 0.2x above Dec-2017 level, as a result of
 - Higher capex; and working capital related to growth
- €265m debt reduction during Q4
 - Absolute debt back close to June level
 - Leverage improving 0.3x, as in Q4 2017, to 2.3x also helped by EBITDA growth

Liquidity vs. Short-term Maturities (Proforma with February extension deals)



Considerations

- Liquidity cushion as of Dec-18 exceeds 2019 debt maturities by more than €1bn
- Extension deals reached in February 2019 amounting to more than €500m
 - Short term maturities reduced to just €90m
 - Average net debt maturity reaching
 4.7 years, with €324m moved from
 2020-2021 to April 2023

Status Update on 2018 Targets



	Guidance 2018 (at Constant FX)	2018 Results (at Constant FX)
Revenues	Revenue growth: High single digit	10.2%
EBITDA	EBITDA growth: Slightly higher than revenues	15.8%
Capex	In line with 2017	10.8%
Leverage	In line with 2017	2.3x
Dividend	Pay-out ratio: c.30% of Net Income	30%
Revenue and EBITDA for 2018 have come in slightly ahead of guidance whilst Capex has been higher also impacting Net Debt		



	Guidance 2019 (Constant FX and excluding IFRS 16)	
Revenues	Revenue growth: High single digit	
EBITDA	EBITDA growth: Slightly higher than revenues	
Capex	~ 9.5% of revenues	
Leverage	< 2.2x Net Debt / EBITDA	
Dividend	Pay-out ratio: c.30% of Net Income	
Growth weighted towards H2 2019		

Note: On a constant FX basis and excluding IFRS 16



Key Highlights for FY 2018 and Q4 2018

Financial Overview

Closing Remarks



- Despite a challenging 2018 auto environment Gestamp has achieved its Revenue and EBITDA targets with growth of 10.2% and 15.8% at constant FX, respectively
- Gestamp has continued to be a preferred partner for its clients and during 2018 has opened 6 new facilities and currently has 4 under construction (USA, Mexico, Slovakia and Morocco)
- Increasing outsourcing trend as lightweight solutions continue to be key with more focus on CO2 emission reduction and increasing penetration of Electric Vehicles
- Higher than expected capex in high quality and profitable projects, with firm orders resulting in high revenue visibility, that will support the growth of our business at a rate above that of the market
- Moderation of capital expenditures relative to revenues with a path to de-leveraging

© Gestamp 2019 23



Working for a Safer and Lighter Car

www.gestamp.com

Investor Relations

Phone: +34 91 275 28 72

Email: investorrelations@gestamp.com

Web: www.gestamp.com